

Financial Report for period Jul 2022 to Sep 2024

Report Date: Sep 12th, 2024

Table of Contents

1.	Execu	utive Summary	Page 3
2.	Finan	cial Objectives	Page 4
3.	Incon	ne Overview	Page 5
	0	Members' Contributions	Page 6
	0	Donations	Page 6
	0	Grants and Funds	Page 7
	0	Challenges in Clearing Receivables	Page 7
	0	Service Income	Page 8
	0	Cost of Goods Sold (Programs and Activities)	Page 9
4.	Expe	nse Overview	Page 10
	0	Projects	Page 11
	0	Rent	Page 11
	0	Utilities	Page 11
	0	Professional Services	Page 11
	0	Renovations	Page 12
5.	CRA	and GST/HST Filing	Page 12
6.	Balan	ce Sheet Accounts	Page 13
	0	Cash and Cash Equivalents	Page 13
	0	Accounts Receivable	Page 13
	0	Refundable Deposits	Page 13
	0	Non-current Assets	Page 13
	0	Accounts Payable	Page 13
7.	Proje	cted Budget for the Next Two Years	Page 14
8.	Reco	mmendations	Page 15
•	Appendices: Balance Sheet, Profit and Loss, Statement of Changes in Equity		

Executive Summary

This report provides a comprehensive review of SCAON's financial performance for the term from July 2022 to September 2024, highlighting key income sources, expenses, challenges, and forward-looking recommendations.

Income:

Total income for the term amounted to **\$286,187**, a significant increase from the previous term. Key income streams included member contributions, service income, and targeted fundraising campaigns. However, a substantial portion of member contributions remains uncollected due to outdated records and limited follow-up processes.

Grants and Funds:

Securing grants and external funding has been critical for SCAON's financial sustainability. Over the course of the term, a total of **25 applications** were submitted, with a combined value of **\$2,301,970**. Of these, **5 applications** were successfully awarded, totaling **\$84,270**. Additionally, **9 applications**, valued at **\$583,500**, are still under review.

Expenses:

Total expenses for the term were **\$238,164**, with rent, professional services, and utilities comprising the largest portions. Notable increases in professional services expenses were necessary to enhance financial governance, compliance, and auditing processes.

Proposed Budget for the Next Two Years:

Income for the next two fiscal years is projected to rise through grants, member contributions, and service income, with a total projected income of \$127,000 in the first year and \$172,650 in the second year. Expenses are expected to be \$106,400 in year one and \$128,850 in year two, with strategic investments focused on operations, programs, and long-term growth initiatives.

Key Challenges:

Challenges included the lack of a corporate credit card, reliance on personal cards for online payments, and the absence of a charity registration number, which has limited larger donations. Addressing these challenges is critical for future success.

Recommendations:

Moving forward, SCAON should prioritize applying for charity status, improving financial leadership, and developing better member engagement strategies to ensure sustained financial growth and stability.

The Financial Objectives:

Throughout the term, our financial objectives focused on three key areas:

1. Maximizing Income:

- **Funds/Grants**: Collaborate with the Programs & Development Office and other departments to secure funding by aligning organizational goals and services with available grant opportunities.
- **Donations:** Encourage contributions through targeted campaigns and provide incentives to increase community engagement and participation.
- **Memberships:** Expand the membership base and simplify the contribution process through Pre-Authorized Debit (PAD), e-transfers, and cash payments.
- **Services:** Partner with other offices to promote and market income-generating services, such as space rentals and event-related activities.

2. Expense Management:

- **Overheads:** Ensure the effective management and timely settlement of essential expenses, including rent, insurance, utilities, and telecommunications.
- Operations and Professional Services: Optimize the use of available resources and secure external funding for consultancy and other professional services where possible.
- Services & Programs: Provide support to other offices for their financial planning and execution to maintain operational efficiency.

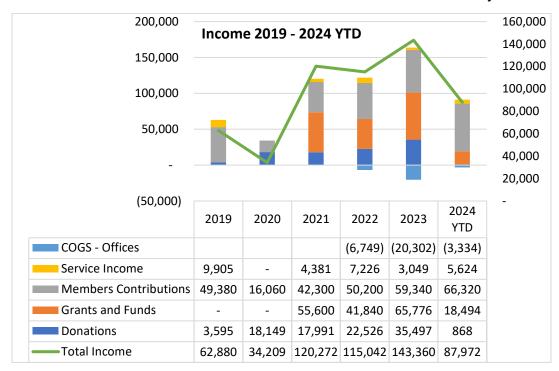
3. Administration, Governance & Compliance:

- Accounting System: Acquire and fully implement a robust accounting system to manage all financial records effectively.
- **Governance and Compliance:** Enhance processes and procedures to improve governance, ensuring full compliance with relevant regulations.
- Audits and Filings: Ensure the timely completion of financial audits and CRA filings.
- **CRM Database:** Collaborate with other offices to establish a CRM database to improve data management and member engagement.

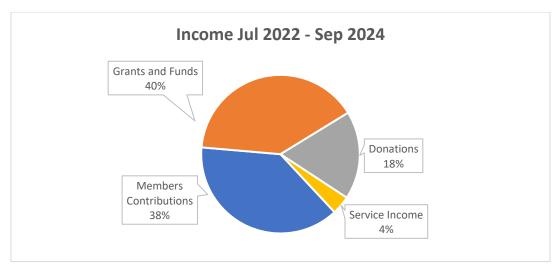
Income Overview:

The total income for the current term was \$286,187, marking a significant increase compared to \$170,401 reported in the previous term.

The chart below illustrates the income trend from 2019 to the 2024 year-to-date:



The primary sources of income for this term were as follows:



Note: It is important to highlight that the Members' Contribution is recognized as accrued income and does not fully represent actual collections.

Members Contributions:

Page **5** of **15**Confidential – This document is the property of the Sudanese Community Association of Ontario (SCAON) and contains confidential information. Unauthorized disclosure or distribution is prohibited.

Currently, there are **282 members** on record, though the majority are not actively contributing. Receivables from members total **\$51,990**, while only **\$14,330** (approximately 22%) has actually been collected, which translates to contributions from about **60 members** on average.

Challenges in Clearing Receivables:

- Members' contributions are based on an **inaccurate list of member records**, leading to inflated receivables.
- There is a **lack of reliable records** to track active members.
- The accumulation of receivables over time makes it increasingly difficult for many members to settle their dues.
- Absence of a Charity Registration Number: The lack of a charity registration number has limited our ability to attract larger donations, as many donors prefer tax-deductible receipts. However, with the groundwork now in place, we are in a position to apply for charity status, which will significantly improve our ability to secure future contributions.

To facilitate easier payments for members, we offer the following payment options:

- Pre-Authorized Direct Debit
- Bank Transfers
- Cash or Cheque Payments
- Payment Terminals (Point-of-Sale "cards")

The introduction of new systems will help automate communication and follow-up processes. However, our first priority is to **validate the members' list** and ensure we maintain **accurate contact records** for each member and their family.

Donations:

In addition to the general donation channels, the community actively contributed to several targeted fundraising campaigns aimed at specific goals, such as the renovation of SCAON premises and the support of various programs and activities. These efforts reflect the community's commitment and generosity. Some of the most notable campaigns include:

- \$11,950 raised to support the visit of the Civil Registry Delegation (for Sudanese National ID and Passports).
- **\$2,439 raised** to assist Sudanese evacuees arriving in Canada after the war in Sudan.

- \$10,268 raised to benefit hospitals in Sudan through the Street of Accidents Initiative (مبادرة شارع الموادث) and Fetihab Emergency Room (مبادرة شارع الموادث).
- **\$2,186 raised** to support Sudanese doctors, in collaboration with the Sudan Doctors' Union Canada.
- \$3,485 raised to aid Sudanese individuals displaced and stranded in Ethiopia.

These campaigns, though varying in size, played a critical role in enhancing SCAON's ability to address both local and international needs. The collective contributions from the community have had a significant impact on SCAON's ability to deliver on its mission.

Grants and Funds:

Securing grants and funding has been one of the most vital sources of financial support for SCAON. Recognizing its importance, we prioritized strengthening our ability to identify and pursue funding opportunities effectively. Through the dedicated efforts of our team, along with strategic partnerships with external consultants such as Taskop Global Consulting, PCBS Inc., CBCC, and OCASI, we have significantly expanded our grant application capabilities.

These efforts have already led to several successful awards, and we expect further positive outcomes with the applications still under review. The collaboration with external partners has been crucial in developing and submitting these applications, ensuring that SCAON is well-positioned for continued success.

Below is a summary of the applications submitted and their current status:

5 successfully awarded: \$84,270

• 11 declined: \$1,622,000

• 9 still not concluded: \$583,500

Challenges and Solutions

While pursuing these funding opportunities, we faced several challenges, but through strategic actions, we have made significant progress in addressing them:

- Lack of Internal Expertise: Initially, we lacked the necessary expertise in grant
 writing and management. To overcome this, we engaged external consultants who
 not only helped prepare and process applications but also provided training and
 coaching to build in-house skills. This approach is gradually improving our internal
 capabilities for future applications.
- Absence of Audited Financial Statements: The absence of audited financial statements, a common requirement for many funding applications, posed a challenge. We addressed this by working with an external accountant to close the financial gaps for 2021-2024. We also implemented QuickBooks for better record-

keeping and are conducting our first-ever full financial audit with a certified external firm. This audit will ensure transparency and compliance moving forward.

- Inefficient Document Management and Knowledge Sharing: Managing and sharing documents efficiently was another hurdle. To resolve this, we implemented a cloud-based document management system integrated with our accounting platform. This system has improved accessibility to records, streamlined collaboration, and enhanced knowledge sharing within the organization.
- Lack of Comprehensive Community Data: We identified a gap in our community data, particularly in demographic information such as the number of seniors, women, youth, and children served by SCAON. This lack of data limits our ability to demonstrate the full impact of our services in grant applications. We are actively working to collect and maintain this data to strengthen future applications.
- Development of Financial Policies and Procedures: We recognized the need for stronger financial governance. To address this, we are in the process of drafting and implementing a complete set of financial policies, processes, and procedures. These will cover key areas such as budgeting, expense tracking, financial reporting, and internal controls, ensuring a consistent and transparent approach to financial management. This initiative will also enhance our compliance with audit requirements and provide a solid foundation for future grants.

Despite these challenges, our solutions are helping to build a stronger and more efficient organization capable of securing and managing future funding opportunities effectively.

Service Income:

Total service income for the term was **\$12,048**, generated mainly from space rentals, bazaars, event sales, and paid consultations. The completion of premises renovations, including new flooring, painting, air-conditioning, and office setups, presents further opportunities to increase rental rates, leading to additional revenue growth.

A significant factor contributing to this income was the completion of renovations to our premises, which included new flooring, painting, curtains, air-conditioning, chairs, a children's room, and an office setup. These improvements have not only enhanced the functionality and appeal of our facilities but have also created the opportunity to increase rental rates. Moving forward, this is expected to further boost service income and strengthen our financial position.

Cost of Goods Sold (Offices' Programs and Activities)

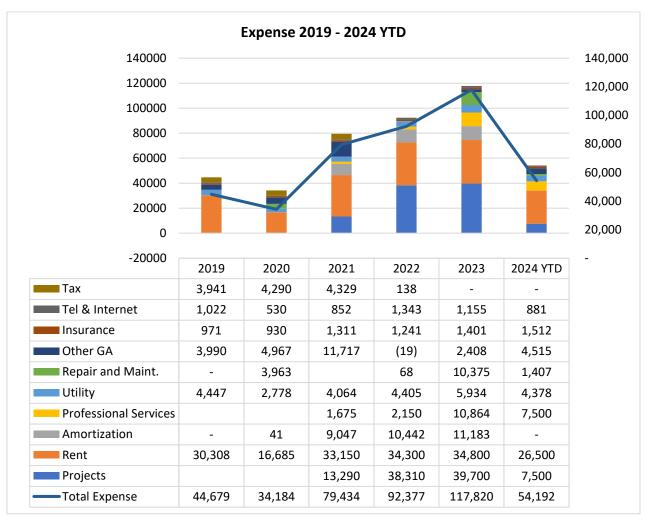
During this term, we made an important shift in how we track revenue and expenses by separating them for each of our programs and activities. This includes key areas such as Social, Cultural, Capacity Building, Sports, Kids, and Women's programs.

Some of the offices were able to successfully generate community donations and income, covering not only their operating costs but also contributing modest surpluses toward SCAON's overall expenses. Although these contributions were relatively small, they represent a positive step toward creating more self-sustaining programs. This detailed tracking has also allowed us to better assess the financial performance of individual programs, enabling more strategic decision-making in the future.

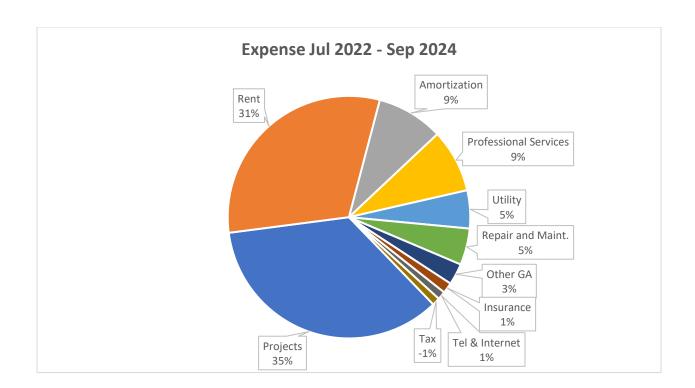
Expenses Overview:

Total expenses for the term amounted to \$238,164, with 36% of these expenses directly related to specific grants and funded projects. Excluding project-related costs, the largest ongoing expense remains rent, followed by professional services, utilities, and repair and maintenance. Combined, these categories accounted for 87% of total expenses during this term.

The following charts provide a detailed breakdown of expenses for the period from 2019 to 2024 (year-to-date), as well as a more focused look at this term's expenditures.



Page **10** of **15** Confidential – This document is the property of the Sudanese Community Association of Ontario (SCAON) and contains confidential information. Unauthorized disclosure or distribution is prohibited.



Special Notes on Key Expense Categories:

- **Projects:** These expenses were tied directly to awarded grants and funds and were primarily related to program or event activities. In some cases, these expenditures also included general operating costs associated with these projects.
- Rent: During this term, we successfully cleared all outstanding rent dues owed to the landlord. In addition, we strengthened our relationship with the landlord despite a few challenges related to parking usage and garbage management. We also updated our records to reflect refundable deposits held by the landlord, which had not been previously acknowledged.
- **Utilities**: At the beginning of this term, we faced final warnings for utility disconnection due to over a year of non-payment. We managed to settle all overdue amounts and have since implemented procedures to ensure timely payments, avoiding any further disruptions in service.
- Professional Services: The rise in professional services expenses was driven by necessary fees for consultants, accounting services, and auditors, which were essential for enhancing compliance, financial management, and governance practices.
- Renovations: Although our financial reports reflect some renovation costs, the
 actual spending was significantly higher. Many donations and in-kind contributions
 from community members and external organizations, such as Waterloo
 University, World Education Services (WES), and A-One General Contracting,

were not fully captured in the reports but played a vital role in completing these upgrades.

CRA and GST/HST Filling:

During this term, we successfully filed for GST/HST with the CRA, resulting in the following credits:

- \$4,268 credit for the year 2021
- **\$4,372** credit for the year 2022
- **\$9,774** credit for the year 2023

For the year-to-date in 2024 (as of September 11th), the anticipated credit is approximately **\$5,956**, and this amount is expected to increase further by the end of the year.

Key Challenge: One major challenge we faced with the CRA was the need to update SCAON's records of authorized contacts. This is critical for fully leveraging the CRA's services, including access to online functionalities and following up on reimbursement of the credits mentioned above. Updating the authorized contacts will be a priority moving forward, as it will streamline our interactions with the CRA and facilitate faster processing of future credits.

Balance Sheet Accounts

Cash and Cash Equivalents:

The total available balance in the bank is **\$35,622**. As of the time of this report, there is no cash on hand.

Accounts Receivable (A/R):

The total A/R stands at \$105,980, with the beginning balance of \$23,550, and the majority originating from members' contributions. Additionally, \$18,440 is receivable from CRA (2021-2023 and projected \$6,222 for 2024YTD), and \$3,000 is due from The Housing Help Centre (food bank). It's important to note that older dues from members' contributions should be classified as bad debt, and the records need to be reconciled accordingly.

Refundable Deposits:

We have a refundable deposit of \$3,390 held with the landlord.

Non-current Assets:

The net value of non-current assets recorded in the books is \$3,976.

Accounts Payable (A/P):

The total A/P recorded in the books is **\$6,971**, of which **\$5,599** was the beginning balance. With the exception of **\$28** due for QuickBooks at the time of this report, all payables, both old and new, have been settled. The final task is to reconcile the system during the ongoing audit with the accountant.

Projected Budget for next two years:

The following projections and assumptions have been used to develop the budget for the upcoming two fiscal years:

- Income Utilization: All income will be utilized within the same fiscal term, but measures will be implemented to ensure the sustainability of funding for subsequent terms.
- Grants and Funds: At least 75% of total funding will be secured from grants and funds, covering both overhead and operational expenses.
- Membership

Contributions: We aim to maintain 100 good-standing members in the first year and increase that number to 150 in the second year. The contribution amount is projected to remain consistent with current levels.

- Donations: Donations are expected to account for 10% of the total members' contributions.
- Service Income: Service income is projected to average \$500 per month in the first year and increase to \$750 per month in the second year.
- Program and Office

	15	t Yeay	2n	d Year	Y/Y %
INCOME		<u>-</u>			
Grants and Funds		94,600.00	\$	126,450.00	134%
Members Contribution		24,000.00	\$	36,000.00	150%
Donation		2,400.00	\$	1,200.00	50%
Service Income	\$	6,000.00	\$	9,000.00	150%
Total Income	\$127,000.00		\$ 172,650.00		
EXPENSE					
Rent	\$	45,000.00	\$	47,250.00	105%
Professional Service	\$	24,000.00	\$	28,800.00	120%
Accounting	\$	12,000.00	\$	14,400.00	120%
Utility	\$	6,000.00	\$	6,600.00	110%
Cleanning	\$	6,000.00	\$	7,200.00	120%
Repair and Maint.	\$	2,400.00	\$	3,600.00	150%
Bank Charges and POS	\$	2,400.00	\$	4,800.00	200%
Insurance	\$	2,000.00	\$	2,400.00	120%
Stationery and Printing	\$	1,800.00	\$	2,160.00	120%
Tel and Internet		1,200.00	\$	1,440.00	120%
Systems and Subscriptior		1,200.00	\$	2,400.00	200%
Other GA	\$	1,200.00	\$	6,000.00	500%
Website and Media	\$	1,200.00	\$	1,800.00	150%
Total Expense		106,400.00	\$	128,850.00	
COGS (Programs)					
Capacity Building	\$	6,000.00	\$	9,000.00	150%
Family and Social	\$	9,200.00	\$	13,800.00	150%
Women	\$	1,200.00	\$	3,600.00	300%
Children and Kids	\$	1,200.00	\$	6,000.00	500%
Youth	\$	1,200.00	\$	6,000.00	500%
Cultural	\$	1,200.00	\$	3,600.00	300%
Sport		600.00	\$	1,800.00	300%
Total Programs		20,600.00	\$	43,800.00	
PROFIT	\$	-	\$	-	

Budgets: Small budgets will be allocated to programs and offices, with a greater focus on securing sustainable grants and funds to support these initiatives.

Recommendations:

Based on the findings in this report, the following recommendations are proposed to address challenges and improve financial performance:

- 1. **Apply for Charity Status:** Expedite the process to obtain charity registration, allowing SCAON to provide tax-deductible receipts to donors, which is expected to increase contribution levels.
- 2. **Strengthen Financial Expertise in Leadership:** Appoint a treasurer with a background in accounting and finance to support ongoing financial transformation efforts. Additionally, engage external consultants or volunteers to assist in completing the setup for Administration, Governance, and Compliance.
- Introduce a Corporate Credit Card: Resolve the challenge of lacking a credit card for online payments and subscriptions by obtaining a corporate card. This will streamline payments, reduce the reliance on personal cards, and enhance financial efficiency.
- 4. Improve Member Engagement and Retention: Implement better follow-up systems for collecting member contributions and maintain accurate membership records. Develop targeted strategies to increase contributions and improve member participation.
- 5. **Develop Comprehensive Financial Policies:** Continue formalizing financial processes, including budgeting, expense tracking, and reporting, to align with best practices and ensure transparency. This will also improve compliance with future audits and grant requirements.

Appendices:

- Management Report: Balance Sheet
- Management Report: Profit and Loss
- Management Report: Statement of Changes in Equity

Management Report: Balance Sheet

25 Jul 2022 to 11 Sep 2024



Prepared by

mohamed.siddig@scaon.ca

Prepared on

September 12, 2024

Balance Sheet

As of September 11, 2024

	Total
ASSETS	
Current Assets	
Cash and Cash Equivalent	
Alterna-Bonus Shares 1	167.59
Alterna-Business Daily Interest Savings 1	1.13
Alterna-Community Plus Chequing 1	35,437.78
Alterna-Membership Shares 1	15.00
Total Cash and Cash Equivalent	35,621.50
Accounts Receivable (A/R)	
Accounts Receivable (A/R)	97,339.88
HST Refund	8,639.76
Total Accounts Receivable (A/R)	105,979.64
Prepaid expenses	500.00
Refundable Deposits/Securities	3,390.00
Total Current Assets	145,491.14
Non-current Assets	
Property, plant and equipment	
Accumulated Amortization/Depreciation	-30,672.69
Other fixed assets	34,648.25
Total Property, plant and equipment	3,975.56
Total Non Current Assets	3,975.56
Total Assets	\$149,466.70
LIABILITIES AND EQUITY	
Liabilities	
Current Liabilities	
Accounts Payable (A/P)	
Other payables	6,970.89
Total Accounts Payable (A/P)	6,970.89
GST/HST Payable	-15,995.85
Total Current Liabilities	-9,024.96
Total Liabilities	-9,024.96
Equity	
Opening Balance Equity	3,282.78
Retained Earnings	121,429.03
Profit for the year	33,779.85
Total Equity	158,491.66
Total Liabilities and Equity	\$149,466.70

Management Reports: Porfit & Loss

25 Jul 2022 to 11 Sep 2024



Prepared on September 12, 2024

	Tota
INCOME	
Donations	52,081.75
Campaigns for Sudan	953.18
Dignity Dollar	1,538.7
Flooring and Chair	2,160.00
Int'l Women Day	200.00
Total Donations	56,933.68
Grants and Funds	0.00
Black Business Initiative	60,000.00
CBCC	7,400.00
City of Toronto	16,870.00
Employment & Social Development Canada	41,839.88
Total Grants and Funds	126,109.88
Members Contribution	121,180.00
Service Income	2,677.39
Bazar	1,174.00
New Year Event	2,069.34
Space Rent	6,127.3
Total Service Income	12,048.0
Total Income	316,271.63
COST OF GOODS SOLD	
Grants & Funds	
Wrap-Around Services Grant	15,000.00
Total Grants & Funds	15,000.00
Programs & Events	4,428.68
Programs & Events - Capacity Building	1,759.82
Programs & Events - Childrent and Kids	
Arabic School	-1,720.00
Total Programs & Events - Childrent and Kids	-1,720.00
Programs & Events - Cultural	3,104.78
Programs & Events - Family	-324.24
Programs & Events - Sports	1,195.00
Programs & Events - Women	-1,408.3
Social	
New Commers & Shelters	1,406.80
Ramadan & Eids	6,642.04
Total Social	8,048.84
Total Programs & Events	15,084.56
Total Cost of Goods Sold	30,084.50
GROSS PROFIT	286,187.0
XPENSES	
Bank Charges / (Interest)	1,066.70
~ · · /	,

	Total
Insurance	3,463.40
Legal and professional fees	20,514.00
Miscellaneous	661.81
POS Charges	770.27
Rent or lease payments	75,800.00
Repair and maintenance	11,850.02
Stationery and printing	1,566.35
Systems & Subscriptions	866.39
Taxes Paid	-2,522.47
Telephone & Internet	2,653.98
Utilities	12,349.46
Website and Media	386.19
Amortization of tangible assets	21,625.69
Total Expenses	152,669.63
OTHER INCOME	
Other Ordinary Income	15.58
Total Other Income	15.58
OTHER EXPENSES	
ESDC-Project#017503673	
Renovations and Retrofits	38,310.00
Total ESDC-Project#017503673	38,310.00
SBCCI - Winter-2021	0.00
Equipment and Tools	11,000.00
Knowledge Development	3,900.00
Other Administrative Cost	3,000.00
Performance Monitoring and Reporting	1,500.00
Professional Fees	27,800.00
Total SBCCI - Winter-2021	47,200.00
Total Other Expenses	85,510.00
PROFIT	\$48,023.02

Management Report: Statement of Changes in Equity

For the period ended September 11, 2024



Prepared on September 12, 2024

Statement of changes in equity

As of September 11, 2024

	Total
Opening Balance Equity	3,282.78
Retained Earnings	121,429.03
Total Equity	124,711.81